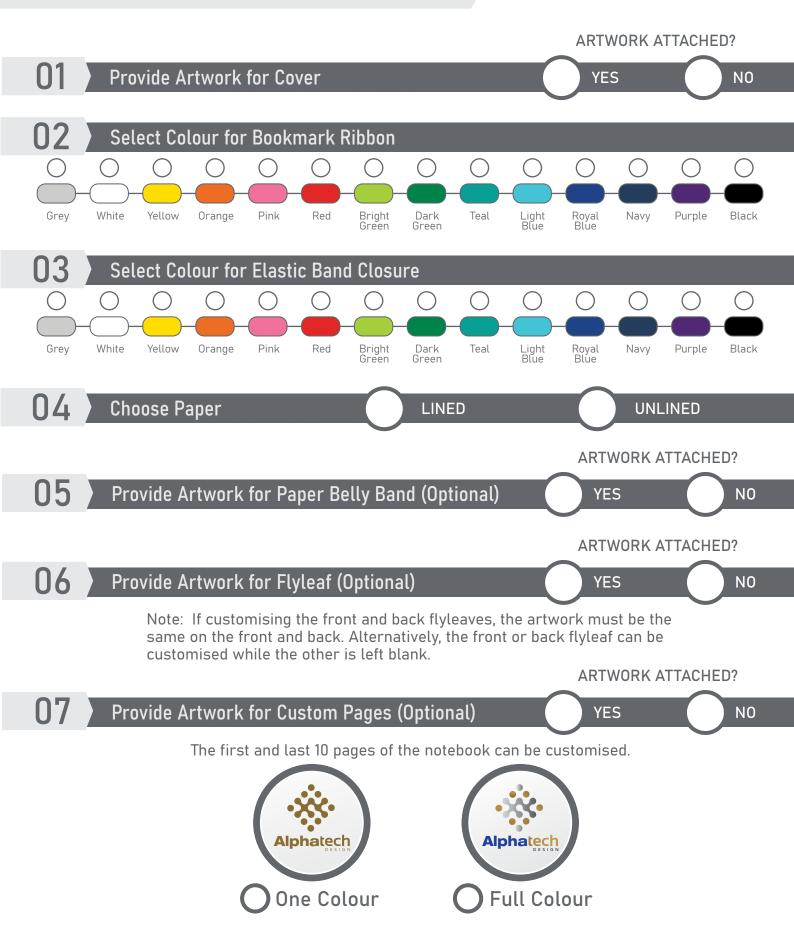

# CREATE YOUR CUSTOM NOTEBOOK IN 7 EASY STEPS

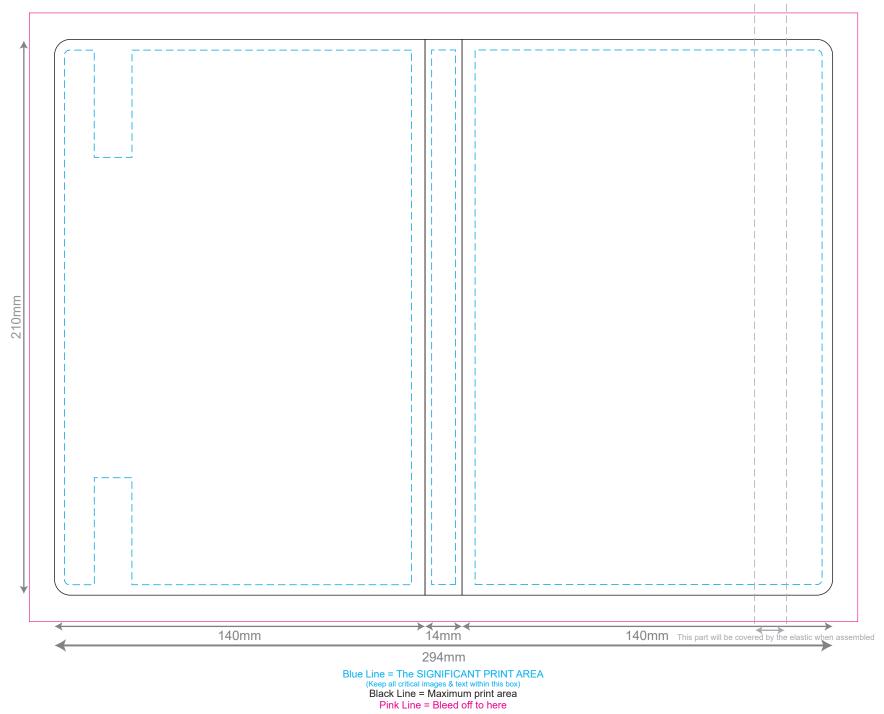



**118183** Supra Full Colour Notebook





# 70% of actual size Digital Print Cover Template





70% of actual size Digital Print - Belly Band Template

Green Line = Fold

# 70% of actual size Digital Print - Flyleaf Front

Full Colour - Flyleaf		
✓ Front & Back (same artwork) Front flyleaf only Back flyleaf only		

## 70% of actual size Digital Print - Flyleaf Template

	I I
	I i i i i i i i i i i i i i i i i i i i
	I I I I I I I I I I I I I I I I I I I
	i i
	I I
	1
	1
	i i i i i i i i i i i i i i i i i i i
	1
	1
	i i
	1 I I I I I I I I I I I I I I I I I I I
	1
	1
	1
	1 I
	I i
	1
	I I I I I I I I I I I I I I I I I I I
	1
	1 · · · · · · · · · · · · · · · · · · ·
	i i i i i i i i i i i i i i i i i i i
( '	+
N	

Blue Line = The SIGNIFICANT PRINT AREA (Keep all critical images & text within this box) Black Line = Maximum print area Pink Line = Bleed off to here Green Line = Fold

### 70% of Actual Size One colour - Inner custom pages Digital Print - Inner custom pages

\_ \_

/	
out of 10 will be quotem percent the front of petch!	out of 10 will be quotom marga at the front of match !
out of 10 will be custom pages at the front of notebook	out of 10 will be custom pages at the front of notebook
Blue Line = The SIGNIF	FICANT PRINT AREA

Blue Line = The SIGNIFICANT PRINT AREA (Keep all critical images & text within this box) Black Line = Maximum print area

### 70% of Actual Size One colour - Inner custom pages Digital Print - Inner custom pages

\_ \_

/	
	/ )
out of 10 will be custom pages at the back of notebook	out of 10 will be custom pages at the back of notebook
Blue Line = The SIGNIFICANT PRINT AREA	

Blue Line = The SIGNIFICANT PRINT AREA (Keep all critical images & text within this box) Black Line = Maximum print area